



Registration in the town of Siegen

There is a long list of tasks after you arrive in Siegen included but not limited to accommodation, buying furniture, opening bank account, getting your health insurance card, finding a family doctor, getting internet connection etc.

Due to stress of all the above sometimes students forget the most important thing to do, once you arrive in Siegen i.e. Registration in the town of Siegen. Within 2 weeks after your arrival, you must register with your new address at the Bürgerbüro/town hall, citizen office.

Currently, you can only enter the citizens' office with an appointment. Appointments are made digitally.

For online appointment the link is as following

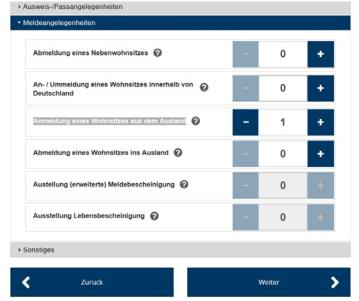
https://termine-buergerdienste.siegen.de/

The process is as following.

1. Click on "Bürgerbüro" (Citizens' office).



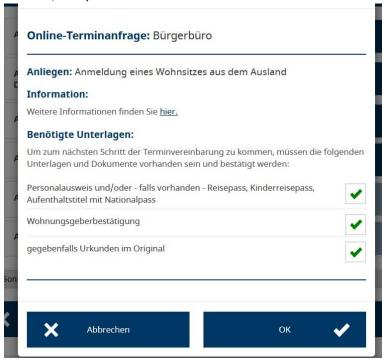
2. Click on "Meldeangelegenheiten" (registration issues) and then increase the number to "1" by using the "+" for "Anmeldung eines Wohnsitzes aus dem Ausland". Then click on "weiter"



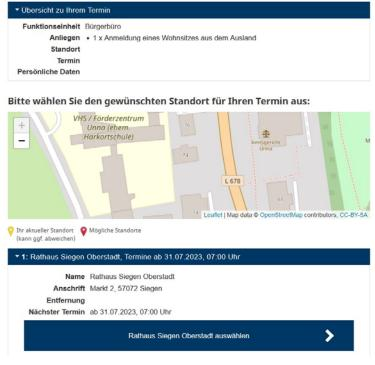




- 3. Check the boxes for the documents you should bring along. Then "ok" The documents you need to bring with you are.
 - I. ID card and/or if available passport, children's passport, residence permit
 - II. confirmation of accommodation
 - III. original documents, if any



4. Choose in which citizen office you want to register.







5. Select a date and the time for your appointment and the time and place of the office you chose



6. Fill in your personal details.



- 7. You will get a confirmational email to the email address you have provided. It would contain information about the appointment, the documents you need to bring with you, an option to change appointment and to cancel the appointment.
- 8.

Note: Make sure that you have from "Wohnungsgeberbestätigung"a form filled out by your landlord with you. You cannot register your address without this. This form is available on the following link.

https://www.siegen.de/fileadmin/cms/olsformulare/WohnungsgeberbestaetigungEinzugInclSpeicher n.pdf





Visa and Residence Permit Extension

For students that are not from EU/EEA countries: You need to extend your visa. Please remember that it can take time to get appointment and few weeks after the appointment to get visa card. Apply before your visa expires. You will have to apply for a residence permit at the immigration office.

Please make an appointment at the immigration office in time.

Please submit the completed application for a residence permit by email to **abh@siegen-stadt.de** or by post.

Relevant forms are available upon request by email or during general opening hours at the Siegen Town Hall Information Office, Markt 2, 57072 Siegen. Attach a copy of your registration certificate or your rental agreement or housing provider confirmation along with the email.